

3.6M FASCIA

NORDECK WOODGRAIN EFFECT DECKING



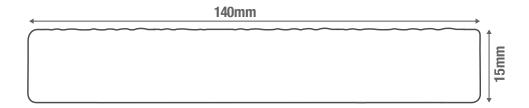
Cladco Nordeck Woodgrain Effect
Fascia Boards are used alongside
Nordeck Woodgrain Effect Decking
Boards to hide the structural base,
creating a seamless finish. Made with
extremely resilient PVC-ASA materials
providing resistance against fading,
staining or scratching, Fascia Boards
have a premium natural wood effect.
Nordeck Decking is available in six
contemporary colours and benefits
from a 20-year guarantee.

COLOUR RANGE




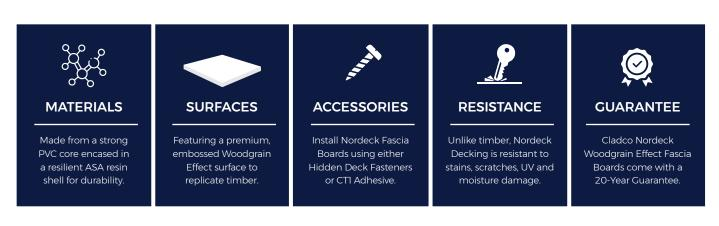
BOARD SPECIFICATIONS	
Length	3.6m
Width	140mm
Thickness	15mm
Weight	5.08kg











PVC-ASA MATERIAL

Cladco Nordeck Woodgrain Effect Decking is composed of a dense PVC core encased in an ASA resin, providing superior resilience against weather, scratching, UV fading and rot damage.

The tough PVC-ASA Capstock material is suitable for use low to the ground or in damp areas, such as around pools or hot tubs, due to its moisture resistant properties.

Nordeck Woodgrain Effect Decking is highly resistant to general wear and tear, and also resists stains or scratches. Nordeck Woodgrain Effect Decking has a remarkable natural wood effect look and feel due to its embossed surface. This type of decking is extremely UV resistant and maintains its original colour after sun exposure.

AFTERCARE

Cladco Nordeck Woodgrain Effect Decking is low maintenance and easy to clean with soapy water when needed. Pressure washers can be used occasionally, keeping a distance of 250mm-300mm away from the surface. By following these methods, your Nordeck Decking Boards will look exceptional for years to come.



INSTALLATION ADVICE

Lay your Decking

After completing the main structure of your Decking, you may choose to install Fascia Boards for a seamless finish. These Boards will be fixed onto the sides of your Decking area.



Install using SPEEDDEKZ Deck Screws

Install Nordeck Fascia Boards using SPEEDDEKZ Deck Screws or Hidden Deck Fasteners. The ends of the Fascia Boards should be fixed to the joists behind and inserted 13mm away from the edge of the Board.

Install using CT1 Adhesive

You may choose to install the Fascia Boards using CTI Adhesive. We recommend alternating Screws and Adhesive for the best results when securing Nordeck Fascia Boards.



For detailed information about installation, please read our Nordeck Woodgrain Effect Decking Installation Guide.

PRODUCT ACCESSORIES





COMPOSITE JOISTS



SPEEDDEKZ 316 STAINLESS STEEL SCREWS



BULLNOSE BOARDS



TIMBER JOISTS



MAGNETIC PHILLIPS IMPACT SCREWDRIVER BITS



CTI ADHESIVE



WEED MAT & PINS BUNDLE



65MM HIDDEN DECK FASTENERS

